

# AS-Interface gateway VBG-CAN-K5-D

- Gateway according to AS-Interface specification 2.1 for up to 62 units
- Protocol standard: CANopen
- Voltage supply from AS-Interface
- Programmable slave addresses
- Display of detected slaves
- Fault diagnosis via LEDs and grafic display
- Easy commissioning by graphic display
- AS-Interface monitor or extended AS-Interface diagnostic read via display

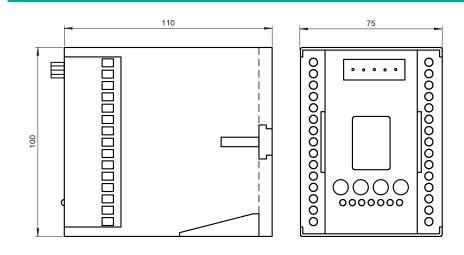
**CANopen Gateway** 



#### Function

The VBG-CAN-K5-D is a gateway to a CANopen network. The gateway acts as a 128 bit digital I/O module. All mandatory functions, as well as interrupts and 8 bit groups etc. are implemented. An emergency message can be activated in the case of an AS-Interface configuration error. The AS-Interface master is connected to CANopen with a 5-pin CombiCon connector in accordance with the DeviceNet specifications. Self-opening device terminals for leads are available for all other connections. The push buttons are used for address assignment of the AS-Interface line. In the case of the AS-Interface Gateway with graphical display, the AS-Interface circuit can be placed in service and the test of the connected periphery can be kept entirely separate from the commissioning of the DeviceNet. On-site operation with the aid of the graphical display and 4 push buttons makes it possible to show all functions on the display that are covered by the AS-i Control Tools software for other AS-Interface masters.

#### Dimensions



## **Technical Data**

General specifications	
AS-Interface specification	V2.11
PLC-Functionality	none
Diagnostics function	Extended function via display
Indicators/operating means	
Display	Graphical LC display for addressing and error messages
LED AS-i ACTIVE	AS-Interface operation normal; LED green
LED CONFIG ERR	configuration error; LED red
LED PRG ENABLE	autom. programming; LED green

Refer to "General Notes Relating to Pepperl+Fuchs Product Information"

USA: +1 330 486 0001 fa-info@us.pepperl-fuchs.com

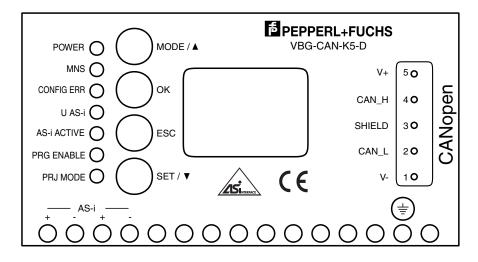
Germany: +49 621 776 1111 fa-info@de.pepperl-fuchs.com Singapore: +65 6779 9091 fa-info@sg.pepperl-fuchs.com



### VBG-CAN-K5-D

Technical Data		
LED POWER		voltage ON; LED green
LED PRJ MODE		projecting mode active; LED yellow
LED U AS-i		AS-Interface voltage; LED green
LED MNS		Module/net status; LED green/red
Switch SET		Selection and setting of a slave address
OK button Button MODE		Mode selection traditional-graphical/confirmation
		Mode selection PRJ-operation/save configuration/cursor
ESC button		Mode selection traditional-graphical/cancel
Electrical specifications		
Insulation voltage	Ui	≥ 500 V
Rated operating voltage	U <sub>e</sub>	from AS-Interface
Rated operating current	le	≤ 200 mA
Interface		
Protocol		CANopen
Connection		
AS-Interface		screw terminals
DeviceNet		5-pin CombiCon connector according to DeviceNet specification
Directive conformity		
Electromagnetic compatibility		
Directive 2014/30/EU		EN 62026-2:2013
Standard conformity		
Degree of protection		EN 60529:2000
AS-Interface		EN 62026-2:2013
Ambient conditions		
Ambient temperature		0 55 °C (32 131 °F)
Storage temperature		-15 70 °C (5 158 °F)
Mechanical specifications		
Degree of protection		IP40 (housing), IP20 (terminals)
Mass		420 g
Construction type		Low profile housing , plastic

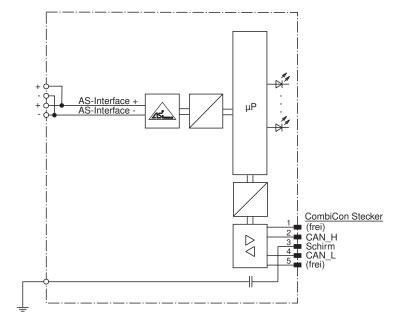
#### Assembly



Refer to "General Notes Relating to Pepperl+Fuchs Product Information"

2

### Connection



Refer to "General Notes Relating to Pepperl+Fuchs Product Information".

Pepperl+Fuchs Group www.pepperl-fuchs.com



## VBG-CAN-K5-D

### Programming

No additional software is required.

Refer to "General Notes Relating to Pepperl+Fuchs Product Information" .

4