

Base for read/write station, plug-in connection

U-P3-R4-V15

- Degree of protection IP67
- Simple bus system with up to 30 units
- Serial interface RS 485, addressable

Base with addressable serial Interface RS 485



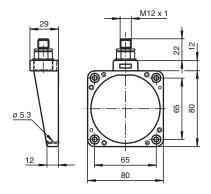
Function

The base is used in combination with an upper part, the IPT*-FP read/write station. An addressable RS 485 interface is available. It is thus possible to create a simple bus connection with up to 30 subscribers.

The address is set and the terminating resistor for the bus is connected via DIP switches.

The read/write station is connected to a higher-order control system via the serial interface and receives the commands for writing and/or reading code or data carriers via this interface.

Dimensions



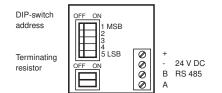
Technical Data

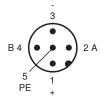
Indicators/operating means		
DIP switch		Setting the station address bus connection ON = active OFF = non-active
Electrical specifications		
Rated operating voltage	U_e	20 30 V DC , ripple 10 $\%_{SS}$, PELV
Power consumption	P ₀	max. 4 W with read/write head IPT*-FP
Galvanic isolation		
Operating voltage/interface		functional insulation acc. to DIN EN 50178, rated insulation voltage 50 $\ensuremath{V_{\text{eff}}}$
Interface		
Physical		RS-485, addressable, up to 30 bases, address 1 30

Technical Data

1001
ASCII
1200; 2400; 4800; 9600; 19200; 38400 Bit/s
≤ 1200 m
-25 70 °C (-13 158 °F)
-40 85 °C (-40 185 °F)
IP67 according to EN 60529 with IPT*-FP
5-pin, M12 x 1 connector
diecast aluminum

Connection





Matching system components

