Release date: 2023-08-07 Date of issue: 2023-08-07 Filename: 126457_eng.pdf

Control interface unit

IC-KP-R2-V1



- Max. 4 read/write heads connectable
- Alternative 2 read/write heads and 2 trigger sensors can be connected
- LC display with background lightning
- Direct operation via 4 keys
- LED status indicator of bus communication and read/write heads

Control interface unit IDENTControl with serial interface RS-232



Function

The innovative concept of the RFID identification system IDENTControl from Pepperl+ Fuchs has many advantages in comparison to other systems. The core piece of the system is the evaluation unit IDENTControl.

Thanks to the integrated interfaces for all standard field bus systems such as PROFIBUS, EtherNet, PROFINET IO, DeviceNet, serial connections (RS 232/RS 485/RS 422) and numerous connection options for inductive write/read heads as well as microwave antennas, the evaluation unit

IDENTControl can be adjusted to your needs in a flexible and easy manner.

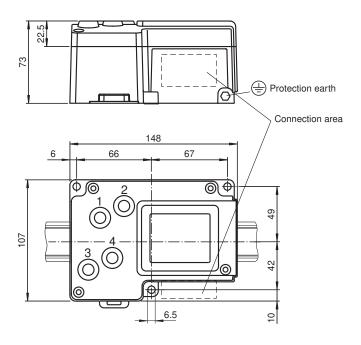
LEDs indicate operating power and bus communication, connected write/read heads and active write/read commands.

Mounting the unit onto DIN mounting rails is easy thanks to the snap-fits on the back of the housing of the evaluation unit IDENTControl.

With its L-shaped housing, the evaluation unit including bus connector fits into a 120 mm grid in the switch cabinet. The mounting depth of 70 mm furthermore enables installation in flat switch boxes with a depth of only 100 mm.

There are 3 further mounting holes for field mounting.

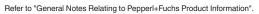
Dimensions



Technical Data

General specifications

Technical Data Number of read/write heads alternative 2 read/write heads and 2 trigger sensors **UL File Number** E87056 **MTBF** 95 a (Operation at +40 °C) Indicators/operating means LEDs 1, 2, 3, 4 Status indicator for read/write heads green: command at read/write head active yellow: approx. 1 second long, if command was successfully executed LED PWR/ERR green: power on red: Hardware fault green: Interface Power ON/OK LED UL I FD TxD green: flashes in rhythm with the transmitted data LED RxD green: flashes in rhythm of receiving data LC display two-line multi-function display with 12 characters per line configuration of the control interface and display of connected read/write heads as additional pictograms; easy and direct selection of operating commands Button 4 keys: ESC, up, down and return Electrical specifications Rated operating voltage U_{e} 20 ... 30 V DC, PELV ≤ 10 % at 30 V DC Ripple Current consumption ≤ 2 A incl. read/write heads Power consumption P_0 2.5 W Without read/write heads Galvanic isolation basic insulation acc. to DIN EN 50178, rated insulation voltage of 50 V_{eff} Interface Physical RS 232 Protocol **ASCII** Transfer rate 1200; 2400; 4800; 9600; 19200; 38400 Bit/s **Directive conformity** Electromagnetic compatibility Directive 2014/30/EU EN 61326-1 RoHS Directive 2011/65/EU (RoHS) IEC/EN 63000 Standard conformity Degree of protection IEC 60529 **Ambient conditions** Ambient temperature -25 ... 70 °C (-13 ... 158 °F) Storage temperature -30 ... 80 °C (-22 ... 176 °F) Climatic conditions air humidity max. 96 % Salt spray resistant to EN 60068-2-52 Oscillation (Sine): 5 g, 10 - 1000 Hz to EN 60068-2-6 Shock (Half-sine): 30 g, 11 ms in accordance with EN 60068-2-27 Shock and impact resistance Mechanical specifications 148 mm Housing length 105 mm Housing width Housing height 73 mm **IP67** Degree of protection Connection Read/write heads: shielded, 4-pin, M12 connector Power supply: M12 connector Protective earth: M6 earthing screw RS 232: M12 plug connection Material



Housing Installation

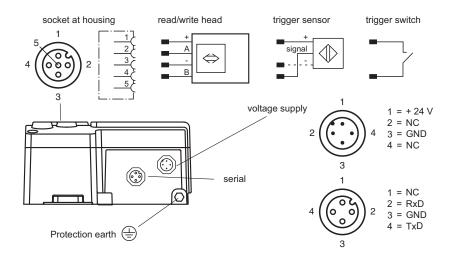
Mass

powder coated aluminum

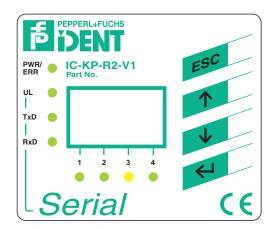
approx. 1000 g

snap-on to 35 mm standard rail or screw fixing

Connection



Assembly



Accessories

VIC C O 15M DUD ADC

	V1S-G-0,15M-PUR-ABG- SUBD	Adapter cable M12 plug straight A-coded 4-pin to Sub-D-plug straight 9-pin, PUR cable grey, shielded
66	V1-G-2M-PUR-ABG-V1-W	Cordset M12 socket straight to M12 plug angled A-coded, 4-pin, PUR cable grey, shielded
16	V1-G-10M-PUR-ABG- V1-W	Cordset M12 socket straight to M12 plug angled A-coded, 4-pin, PUR cable grey, shielded
6 /	V1-G-5M-PUR	Female cordset single-ended M12 straight A-coded, 4-pin, PUR cable grey
	V1S-G-5M-PUR-ABG- SUBD9	Adapter cable M12 plug straight A-coded 4-pin to Sub-D-socket straight 9-pin, PUR cable grey, shielded
66	V1-G-5M-PUR-ABG-V1-W	Cordset M12 socket straight to M12 plug angled A-coded, 4-pin, PUR cable grey, shielded
61	V1-G-5M-PUR-ABG	Female cordset single-ended M12 straight A-coded, 4-pin, PUR cable grey, shielded

Adopter coble M10 plug streight A coded 4 pin to Cub D plug streight 0 pin BLIB coble grov shielded