

# AS-Interface luminous push-button module

## VBA-LT2-G1

- AS-Interface certificate
- Degree of protection IP67
- Flat or round cable connection (via standardized EMS base, not included with delivery)
- Cable piercing method for flat cable
- 2 integrated illuminated pushbuttons green &red
- Fault signal via LED

### Illuminated pushbutton module





### **Function**

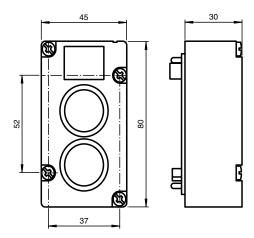
The VBA-LT2-G1 light button module creates a connection between the operating staff and the AS-Interface master. The current status can be seen on the LEDs, which are built into the buttons. There is also an LED for monitoring AS-Interface communication and the display to ensure that the module has 0 as an address.

The light button is designed according to protection type IP67 and is thus suitable for use in the field.

Various bases are available for the module. Base U-G1F implements a connection to the AS-Interface flat cable, while the U-G1P base makes a connection to a round cable.

The case arises very often that output modules must be mounted in series with the light button. The outputs of the output module receive their power supply externally. If this power supply is transferred via a flat cable, the case arises that the power supply line must be mounted in the base of an input module. In this case the U-G1FF base should be used. Then the VAA-LT2-G1 accesses the AS-Interface line, but not the power supply

### **Dimensions**

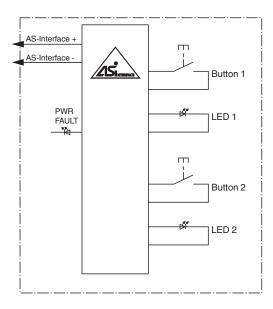


### **Technical Data**

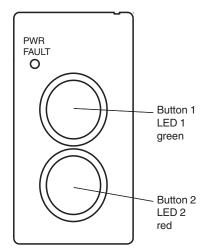
General specifications		
Node type	A/B node	
AS-Interface specification	V2.11	
Required gateway specification	≥ V2.1	
Profile	S-B.A.E	
IO code	В	
ID code	A	
ID2 code	E	
Indicators/operating means		

Technical Data		
LED PWR/FAULT		dual-LED green/red green: AS-Interface voltage, normal operation red: communication error or address 0
Button		2 integrated, protected against accidental activation, keys can be individually labelled, labeling field on the module
Electrical specifications		
Rated operating voltage	U <sub>e</sub>	26.5 31.6 V from AS-Interface
Rated operating current	I <sub>e</sub>	≤ 50 mA (LEDs on)
Protection class		III
Standard conformity		
Electromagnetic compatibility		EN 50295
Degree of protection		EN 60529:2000
AS-Interface		EN 62026-2:2013
Ambient conditions		
Ambient temperature		-25 60 °C (-13 140 °F)
Storage temperature		-40 85 °C (-40 185 °F)
Mechanical specifications		
Degree of protection		IP67 according to EN 60529
Connection		cable piercing method or terminal compartment flat cable or standard round cable

# Connection



## **Assembly**



## **Programming**

#### Data bit A/B node

(function via AS-Interface)

Data bit	Input	Output
D0	-	LED 2
D1	-	LED 1
D2	Button 2	-
D3	Button 1	-

#### Parameter bit

(programmable via AS-Interface)

Parameter bit	Function	
P0	not used	
P1	not used	
P2	not used	
P3	not used	

# **Matching System Components**

U-G1F	AS-Interface module mounting base for connection to flat cable (AS-Interface)
U-G1FA	AS-Interface module mounting base with addressing jack for connection to flat cable (AS-Interface)
U-G1P	AS-Interface module mounting base for connection to round cable (AS-Interface)

### **Accessories**

F	VBP-HH1-V3.0-KIT	AS-Interface Handheld with accessory
/	VAZ-LT2-REMOVER	Mounting aid for pressure covers