

# Thru-beam sensor LD31/LV31/73c/76a/136



- Highly visible LED
- Powerful push-pull output
- Compact and stable housing
- Protection class II

Thru-beam sensor, 30 m detection range, red light, dark on, DC version, 2 push-pull outputs, emitter switch-off, M12 plug



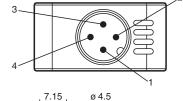


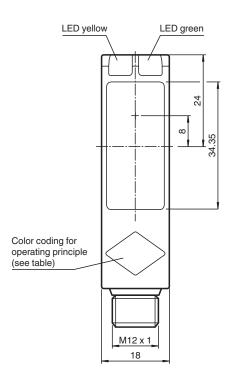


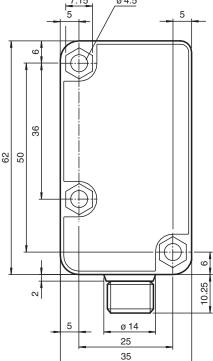


#### **Dimensions**

Operating principle	color
Retroreflective sensor with polarisation filter	green
Retroreflective sensor	blue
Diffusive mode sensor	white
Thru-beam sensor	grey
Diffusive mode sensor with background suppression	red







#### **Technical Data**

System components

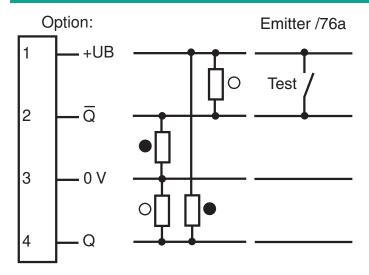
Emitter LD31/73c/76a

Release date: 2024-09-17 Date of issue: 2024-09-17 Filename: 187673\_eng.pdf

Technical Data		
Receiver		LV31/73c/136
General specifications		
Effective detection range		0 30 m
Threshold detection range		43 m
Light source		LED
Light type		modulated visible red light , 630 nm
Alignment aid		LED yellow:  1. LED illuminates: Sufficient light signal received, emitter and receiver alignment is correct  2. LED flashes: Reaching switching point  3. LED off: Light beam is interrupted or the alignment is out
Diameter of the light spot		approx. 800 mm at a distance of 30 m
Opening angle		Emitter: 1.5 ° , Receiver: 1.5 °
Ambient light limit		50000 Lux ; according to EN 60947-5-2
Functional safety related parameters		
MTTFd		750 a
Mission Time (T <sub>M</sub> )		20 a
Diagnostic Coverage (DC)		0%
Indicators/operating means		
Operation indicator		LED green: power on
Function indicator		LED yellow:  1. LED lit constantly: signal > 2 x switching point (function reserve)  2. LED flashes: signal between 1 x switching point and 2 x switching point  3. LED off: signal < switching point
Electrical specifications		
Operating voltage	$U_{B}$	10 30 V DC
Ripple		10 %
No-load supply current	I <sub>0</sub>	Emitter: ≤ 18 mA Receiver: ≤ 18 mA
Input		
Test input		emitter deactivation at +U <sub>B</sub>
Output		
Switching type		dark-on
Signal output		2 push-pull (4 in 1) outputs, short-circuit protected, reverse polarity protected
Switching voltage		max. 30 V DC
Switching current		max. 100 mA
Voltage drop	Ud	≤1.5 V
Switching frequency	f	≤ 250 Hz
Response time		≤2 ms
Conformity		
Product standard		EN 60947-5-2
Approvals and certificates		21100011102
Protection class		II , rated voltage ≤ 250 V AC with pollution degree 1-2 according to IEC 60664-1 Output circuit basis insulation of input circuit according to EN 50178, rated insulation voltage 240 V AC
UL approval		cULus Listed, Class 2 Power Source, Type 1 enclosure
CCC approval		CCC approval / marking not required for products rated ≤36 V
Ambient conditions		
Ambient temperature		-30 55 °C (-22 131 °F)
Storage temperature		-40 70 °C (-40 158 °F)
Mechanical specifications		,
Degree of protection		IP67
Connection		4-pin, M12 x 1 connector
Material		F ,
Housing		Polycarbonate
Optical face		PMMA
Optioal lace		I IVIIVI/A

Emitter: 24 g Receiver: 24 g
62 mm
18 mm
35 mm

### **Connection Assignment**



- O = Light on
- = Dark on

## **Connection Assignment**



Wire colors in accordance with EN 60947-5-2

1	BN	(brown)
2	WH	(white)
3	BU	(blue)
4	BK	(black)

