



# Photoelectric slot sensor





- Optimized for the detection of small parts
- High switching frequency
- Multiple device installation possible, no mutual interference (no cross-talk)
- Sensitivity adjuster and light-on/dark-on changeover switch as standard features of this series
- Visible red light
- Degree of protection IP67
- cULus approval
- Sturdy aluminum housing

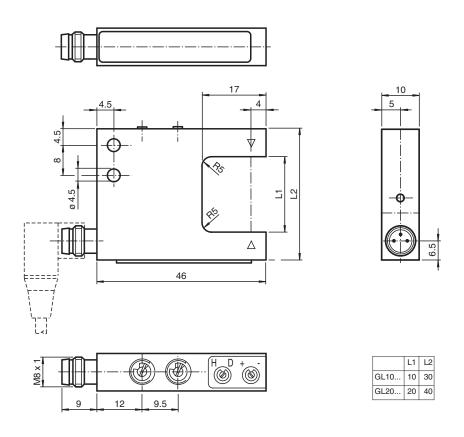
Photoelectric slot sensor, aluminum housing, 10 mm slot width, red light, light/dark on, sensitivity adjuster, DC version, PNP output, 3 pin M8 plug



#### **Function**

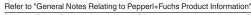
Photoelectric slot sensors offer vast installation benefits thanks to their housing design. When it comes to operation, these new generation devices boast features such as high resolution, high repeatability, automatic signal threshold adjustment, ambient light resistance, and detection of and/or light transmission through transparent objects. Cross-talk protection enables parallel installation of devices despite extremely high switching frequency. These characteristics guarantee reliable detection of small parts, from 0.3 mm, across the entire detection range, even in very fast moving applications.

### **Dimensions**





#### Technical Data **General specifications** LED Light source Light type modulated visible red light Tests EN 60947-5-2 Target size 0.3 mm Slot width 10 mm Slot depth 17 mm Ambient light limit 100000 Lux Functional safety related parameters 1290 a $\mathsf{MTTF}_\mathsf{d}$ Mission Time (T<sub>M</sub>) 20 a Diagnostic Coverage (DC) 0 % Indicators/operating means Function indicator LED red in connector Control elements Sensitivity adjuster, light/dark switch **Electrical specifications** Operating voltage $\mathsf{U}_\mathsf{B}$ 10 ... 30 V DC, class 2 10 % Ripple No-load supply current $I_0$ ≤ 15 mA Output Switching type light/dark on Signal output 1 PNP, short-circuit protected, open collector Switching voltage max. 30 V DC Switching current max. 100 mA 0.05 mm Repeat accuracy Switching frequency 3 kHz Response time ≤ 160 µs Conformity Product standard EN 60947-5-2 Approvals and certificates CE CE conformity **UL** approval cULus CCC approval CCC approval / marking not required for products rated ≤36 V **Ambient conditions** -20 ... 60 °C (-4 ... 140 °F) Ambient temperature -20 ... 75 °C (-4 ... 167 °F) Storage temperature Mechanical specifications IP67 Degree of protection Connection M8 connector, 3-pin Material Housing black anodized aluminum

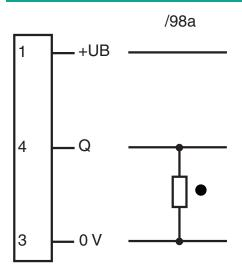


Optical face

Mass

glass 20 g

# **Connection Assignment**



- O = Light on
- = Dark on

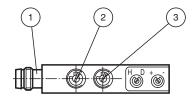
# **Connection Assignment**



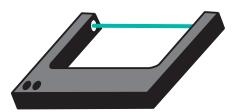
Wire colors in accordance with EN 60947-5-2

ΒN (brown) 3 BU (blue) BK (black)

# **Assembly**



- Functional display red
- Light-/dark switch
- Sensitivity adjuster



# **Function Principle**

Photoelectric slot sensors are photoelectric sensors that operate according to the thru-beam sensor principle. The transmitter sends signals directly to the receiver. If an object breaks the light beam, the switching element function is triggered. The special U-shaped design means the transmitter and receiver can be accommodated in one housing, which ensures high resistance to vibrations. In contrast to standard thru-beam sensors, photoelectric slot sensors have the added advantage of not requiring complex electrical installation, as only one device needs to be connected. Also, adjustment of the optical axes is not necessary.

#### **Accessories**



V3-WM-2M-PUR

Female cordset single-ended M8 angled A-coded, 3-pin, PUR cable grey

# **Application**

- Small part detection, from object size 0.3 mm
- Can also be used for systems with strong vibrations
- Detection of small needles in transparent hollow needles
- Counting of small parts on conveyors
- Feed and correct separation verification
- Web edge control
- Elevator car position in elevators