



# Reflex ultrasonic sensor UBR400-F77-E2-V31

- Miniature design
- Program input
- Degree of protection IP67
- Switching status indicator, yellow LED

Reflex ultrasonic sensor





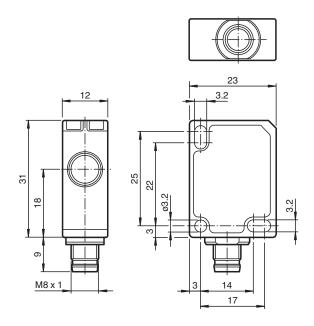


### **Function**

The ultrasonic sensor works like a retroreflective sensor. It transmits ultrasonic packages in quick succession and responds to their reflection off a reference object at a defined distance.

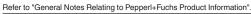
The distance T to the reference object can be taught in. The sensor has a switching output. The output switches when the sensor either no longer receives the echo from its reflector or no longer receives it as the first echo.

### **Dimensions**



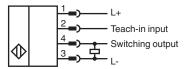
#### **Technical Data**

General specifications	
Sensing range	0 400 mm
Adjustment range	53 400 mm
Standard target plate	20 mm x 20 mm
Transducer frequency	approx. 300 kHz



#### Technical Data Response delay ≤ 75 ms Limit data Permissible cable length max. 300 m Indicators/operating means LED yellow switching state and flashing: Teach-In **Electrical specifications** Ue Rated operating voltage 24 V DC Operating voltage $U_B$ 20 ... 30 V DC , ripple 10 $\%_{SS}$ ; 12 ... 20 V DC sensitivity reduced to 90 %No-load supply current $I_0$ ≤ 20 mA Time delay before availability $< 150 \, \text{ms}$ $t_v$ Input Input type 1 program input low level : 0 ... 0.7 V (Teach-In active) high level : U<sub>B</sub> or open input (Teach-In inactive) Level Input impedance 16 kΩ Pulse length ≥3s Output 1 switch output PNP, NO Output type Rated operating current $I_e$ 200 mA, short-circuit/overload protected $U_{\text{d}}$ Voltage drop $\leq$ 2 V Switching frequency f 5 Hz Off-state current ≤ 0.01 mA Temperature influence 0.17 %/K Compliance with standards and directives Standard conformity Standards EN IEC 60947-5-2:2020 IEC 60947-5-2:2019 Approvals and certificates **UL** approval cULus Listed, Class 2 Power Source CCC approval / marking not required for products rated ≤36 V CCC approval **Ambient conditions** -25 ... 70 °C (-13 ... 158 °F) Ambient temperature Storage temperature -40 ... 85 °C (-40 ... 185 °F) Shock resistance 30 g , 11 ms period Vibration resistance 10 ... 55 Hz , Amplitude ± 1 mm **Mechanical specifications** Connection type M8 x 1 connector, 4-pin Degree of protection IP67 Material Housing Polycarbonate epoxy resin/hollow glass sphere mixture; polyurethane foam Transducer Installation position any position Mass 10 g Tightening torque, fastening screws max. 0.2 Nm **Factory settings** Output reflector distance 400 mm





## **Connection Assignment**

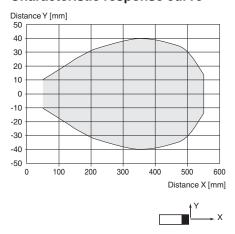


Wire colors in accordance with EN 60947-5-2

1 BN (brown)
2 WH (white)
3 BU (blue)
4 BK (black)

### **Characteristic Curve**

#### Characteristic response curve



#### Commissioning

#### Adjustement Possibilities

The sensor is equipped with a switching output and operates exclusively in retro-reflective mode. A fixed machine part (plate, conveyor belt....). a wall or the floor is used as a reference object (reflector) and taught-in via the teach-in input of the sensor.

- The output of the sensor switches when the sensor either no longer receives the echo from its reflector or no longer receives it as the first echo:

   The first case occurs when there is a sufficiently large, angled or highly sound-absorbing object between the sensor and the reflector.
- The second case occurs when there is an object between the sensor and the reflector that reflects an echo to the sensor. In this case, the
  object may also be smaller than the reflector.

When teaching-in the reflector distance, the sensor automatically generates a switching window in the range of the taught-in reflector distance +/-5%. The distance of the reference object (reflector) must not change during operation. Any modifications to the reference object distance require a new teach-in.

#### **Further Documentation**

For information on programming via teach-in input you may refer to the commissioning instruction.

## **Accessories** UB-PROG4-V31 Programming unit for ultrasonic sensors with Teach-in input at pin 2 OMH-ML7-01 Mounting aid for ML7 and ML8 series, Mounting bracket V31-GM-2M-PVC Female cordset single-ended M8 straight A-coded, 4-pin, PVC cable grey V31-WM-2M-PVC Female cordset single-ended M8 angled A-coded, 4-pin, PVC cable grey