

Distance sensor with EtherNet/IP-Interface

C € ඖ III ଅK ▲ EtherNet/IP

Function

Series VDM 100 laser distance measurement devices are designed for high distances. They have a repeat accuracy of 0.5 mm. SSI and fieldbusses are used as value interfaces. These devices are used for precise positioning of rack operating units, gantry cranes, railbound vehicles, elevators and other linear movable units.

Application

- · Precise positioning of stock feeders
- · Precise and rapid positioning of moving carriages
- · For use on gantry cranes and lifting equipment

Safety Information

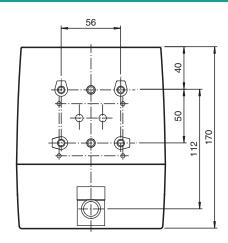


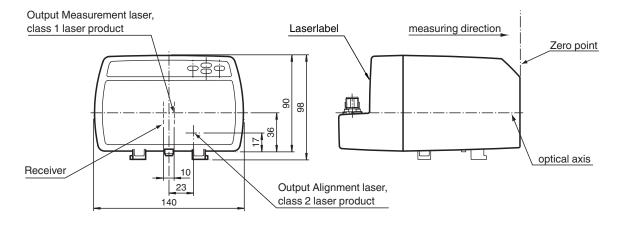
Safety Information

Laser Class 2 Information

- Caution: visible and invisible laser radiation, do not look into the beam!
- The irradiation can lead to irritation especially in a dark environment. Do not point at people!
- Maintenance and repairs should only be carried out by authorized service personnel!
- Attach the device so that the warning is clearly visible and readable.
- Caution Use of controls or adjustments or performance of procedures other than those specified herein may result in hazardous radiation exposure.

Dimensions





Technical Data

Measurement range	0.3 300 m
Reference target	Reflector VDM01
Light source	laser diode
Laser nominal ratings	
Note	VISIBLE AND INVISIBLE LASER RADIATION , DO NOT STARE INTO BEAM
Laser class	Measuring laser: 1 Alignment laser: 2
Wave length	Measuring laser: 905 nm Alignment laser: 660 nm
Beam divergence	Measuring laser: 2 mrad Alignment laser: 1 mrad
Pulse length	Measuring laser: 4 ns
Repetition rate	Measuring laser: 20 kHz
Maximum optical power output	Alignment laser: 0.6 mW
max. pulse energy	Measuring laser: 12 nJ
Measuring method	Pulse Ranging Technology (PRT)
Max. Motion velocity	15 m/s
Alignment aid	Laser pointer
Life span	>100000 h
Diameter of the light spot	< 70 cm at 300 m
Ambient light limit	> 100000 Lux
Resolution	0.1 mm , adjustable
Temperature influence	0.03 mm/K
unctional safety related parameters	
MTTF _d	120 a

Refer to "General Notes Relating to Pepperl+Fuchs Product Information"

Release date: 2021-11-11 Date of issue: 2021-11-11 Filename: 256831_eng.pdf

Germany: +49 621 776 1111 fa-info@de.pepperl-fuchs.com

VDM100-300-EIP/G2

Technical Data		
Mission Time (T_M)		20 a
Diagnostic Coverage (DC)		0 %
Indicators/operating means		
Diagnostics indicator		3 LEDs connection status: Link, speed, activity
Function indicator		4 LEDs
Control elements		Control panel (4 membrane keys) for setting parameters status
Parameterization indicator		Illuminated display for displaying measured values and parameterization
Electrical specifications		
Operating voltage	UB	18 30 V DC
No-load supply current	I ₀	250 mA (18 V) 150 mA (30 V)
Protection class	Ū	III (operating voltage 50 V)
Time delay before availability	t _v	<10 s
Interface	v	
Interface type		EtherNet/IP
Read out rate		1000/s @ 100 Mbit/s
Input/Output		
Input/output type		2 PNP inputs/outputs, independent configuration, short-circuit protected, reverse polarity protected
Input		
Switching threshold		low: Ue < 6 V, high: Ue > 16 V
Output		
Switching threshold		low: Ua < 1 V, high: Ua > Ub - 1 V
Switching current		200 mA per output
Conformity		
Product standard		EN 60947-5-2
Laser safety		IEC 60825-1:2007
Measurement accuracy		
Measured value output		1 ms
Average data age		3 ms , 6 ms , 12 ms , 25 ms , 50 ms , adjustable
Offset		max. 2 mm (between two devices)
Absolute accuracy		± 2.5 mm (> 3 m); ± 3.5 mm (0.3 m to 3 m)
Repeat accuracy		< 0.5 mm
Approvals and certificates		
EAC conformity		TR CU 020/2011
UL approval		cULus Listed, Class 2 Power Source, Type 1 enclosure
FDA approval		IEC 60825-1:2007 Complies with 21 CFR 1040.10 and 1040.11 except for deviations pursuant to Laser Notice No. 50, dated June 24, 2007
Ambient conditions		
Ambient temperature		-10 55 °C (14 131 °F)
Storage temperature		-20 70 °C (-4 158 °F)
Relative humidity		95 %, no moisture condensation
Mechanical specifications		
Housing width		140 mm
Housing height		100 mm
Degree of protection		IP65
Connection		4-pin, M12x1 connector, standard (supply) , 4-pin, M12x1 socket, D-coded (LAN) , 8-pin, M12x1 connector, service
Material		
Housing		ABS / PC
Optical face		PMMA , hard coated
Mass		approx. 700 g

Release date: 2021-11-11 Date of issue: 2021-11-11 Filename: 256831_eng.pdf

 Refer to "General Notes Relating to Pepperl+Fuchs Product Information".

 Pepperl+Fuchs Group
 USA: +1 330 486 0001
 Get

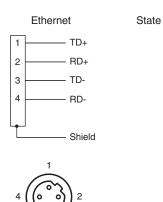
 www.pepperl-fuchs.com
 fa-info@us.pepperl-fuchs.com
 fa-info@us.pepperl-fuchs.com

Germany: +49 621 776 1111 fa-info@de.pepperl-fuchs.com

Singapore: +65 6779 9091 fa-info@sg.pepperl-fuchs.com

VDM100-300-EIP/G2

Connection Assignment





Service



Power

1

2

3

4

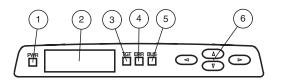
– +UB

– I/O 2

- 0 V

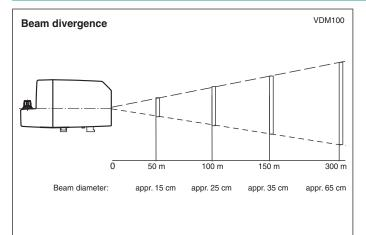
– I/O 1

Assembly



1	Power-LED	green
2	Display	
3	TARGET-LED	green
4	ERROR-LED	red
5	BUS-LED	green
6	Control keys	

Technical Features



Refer to "General Notes Relating to Pepperl+Fuchs Product Information"

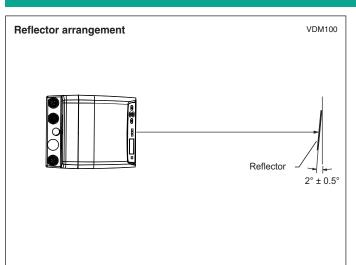
Pepperl+Fuchs Group www.pepperl-fuchs.com

4

Distance sensor

VDM100-300-EIP/G2

Installation



Accessories

	V15-G-PG9	Female connector, M12, 5-pin, field attachable
\sum	V1SD-G-2M-PUR-ABG- V45-G	Connection cable, M12 to RJ-45, PUR cable 4-pin, CAT5e
2	V1SD-G-5M-PUR-ABG- V45-G	Connection cable, M12 to RJ-45, PUR cable 4-pin, CAT5e
2	V1SD-G-2M-PUR-ABG- V1SD-G	Ethernet bus cable, M12 to M12, PUR cable 4-pin, CAT5e
(m)))	V1SD-G-ABG-PG9	Cable connector, M12, 4-pin, D-coded, shielded, non pre-wired
M	OMH-LS610-01	Mounting bracket for optical data coupler
	OMH-LS610-01	Mounting bracket for optical data coupler
A.S.	OMH-VDM100-01	Mounting bracket with deviation mirror for distance measurement devices

Refer to "General Notes Relating to Pepperl+Fuchs Product Information"

5