

Laser triangulation sensor with background suppression



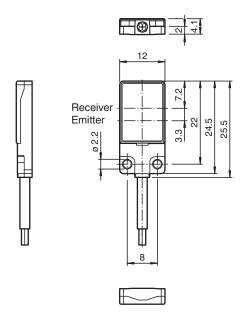
OBT15-R2F-E2-0,2M-V31-L

- Very flat design for direct mounting without mounting bracket
- DuraBeam Laser Sensors durable and employable like an LED
- Small parts detection from 0.05 mm
- Highly visible light spot, even on dark materials
- Extremely small light spot for very high switching point accuracy
- Precision object detection, almost irrespective of the color

Triangulation sensor with background suppression for standard applications, flat design, space-saving M2 mounting, 15 mm sensing range, red light, light on, PNP output, with 0.2 m fixed cable and M8 plug, 4-pin



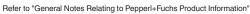
Dimensions



Technical Data

General specifications	
Detection range	2 15 mm
Reference target	standard white, 100 mm x 100 mm
Light source	LASER LIGHT
Light type	modulated visible red light , 680 nm
Laser nominal ratings	
Note	LASER LIGHT, DO NOT STARE INTO BEAM
Laser class	1
Wave length	680 nm

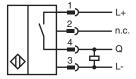
Technical Data Beam divergence > 5 mrad Pulse length approx. 3 µs Repetition rate approx. 16.6 kHz max. pulse energy 8 n.J Black-white difference (6 %/90 %) < 15 % at 15 mm Angle deviation approx. 0.5° Object size typ. starts from 0.05 mm @ 14 mm Diameter of the light spot 1.4 mm +/- 1 mm at a distance of 15 mm Opening angle approx. 1° Optical face frontal Ambient light limit EN 60947-5-2: 25000 Lux Functional safety related parameters 800 a MTTF_d Mission Time (T_M) 20 a Diagnostic Coverage (DC) 0 % Indicators/operating means Operation indicator LED green, statically lit Power on, short-circuit: LED green flashing (approx. 4 Hz) Function indicator LED yellow ON: lights when object is detected **Electrical specifications** Operating voltage U_B 12 ... 24 V No-load supply current < 10 mA I_0 Protection class Ш Output Switching type NO contact / light-on Signal output 1 PNP output, short-circuit protected, reverse polarity protected, open collector Switching voltage max. 30 V DC Switching current max. 50 mA, resistive load $U_{\text{d}} \\$ ≤ 1.5 V DC Voltage drop Switching frequency approx. 2 kHz Response time 250 μs Conformity Product standard EN 60947-5-2 Laser safety EN 60825-1:2007 Approvals and certificates **UL** approval E87056, cULus Recognized, Class 2 Power Source CCC approval CCC approval / marking not required for products rated ≤36 V IEC 60825-1:2007 Complies with 21 CFR 1040.10 and 1040.11 except for deviations pursuant to Laser Notice No. 50, dated June 24, 2007 FDA approval **Ambient conditions** Ambient temperature -10 ... 60 °C (14 ... 140 °F) Storage temperature -20 ... 70 °C (-4 ... 158 °F) Mechanical specifications Housing width 12 mm Housing height 25.5 mm Housing depth 4.1 mm IP67 Degree of protection Connection 200 mm fixed cable with 4-pin, M8x1 connector Material Housing PC (Polycarbonate) and Stainless steel **PMMA** Optical face Cable **PUR** approx. 10 g 0.25 Nm Tightening torque, fastening screws



Technical Data

Cable length 200 mm

Connection



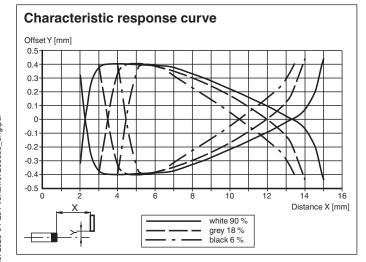
Connection Assignment



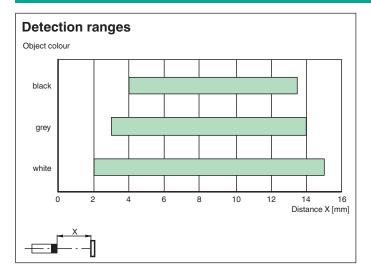
Wire colors in accordance with EN 60947-5-2

1 BN (brown)
2 WH (white)
3 BU (blue)
4 BK (black)

Characteristic Curve



Characteristic Curve



Safety Information



CLASS 1 LASER PRODUCT IEC 60825-1: 2007 certified. Complies with 21 CFR 1040.10 and 1040.11 except for deviations pursuant to Laser Notice No. 50, dated June 24, 2007

CLASS 1 LASER PRODUCT

IEC 60825-1: 2007 certified. Complies with 21 CFR 1040.10 and 1040.11 except for deviations pursuant to Laser Notice No. 50, dated June 24, 2007

Safety Information

Laser Class 1 Information

The irradiation can lead to irritation especially in a dark environment. Do not point at people!

Maintenance and repairs should only be carried out by authorized service personnel!

Attach the device so that the warning is clearly visible and readable.

The warning accompanies the device and should be attached in immediate proximity to the device.

Caution – Use of controls or adjustments or performance of procedures other than those specified herein may result in hazardous radiation exposure.

Accessories

6/	V31-GM-2M-PUR	Female cordset single-ended M8 straight A-coded, 4-pin, PUR cable grey
6/	V31-WM-2M-PUR	Female cordset single-ended M8 angled A-coded, 4-pin, PUR cable grey