

## Thru-beam sensor (pair) OBE25M-R201-S2EP-IO-0,3M-V1



- Medium design with versatile mounting options
- IO-Link interface for service and process data
- Various frequencies for avoiding mutual interference (cross-talk immunity)
- Extended temperature range -40 °C ... 60 °Ċ
- High degree of protection IP69K

# 

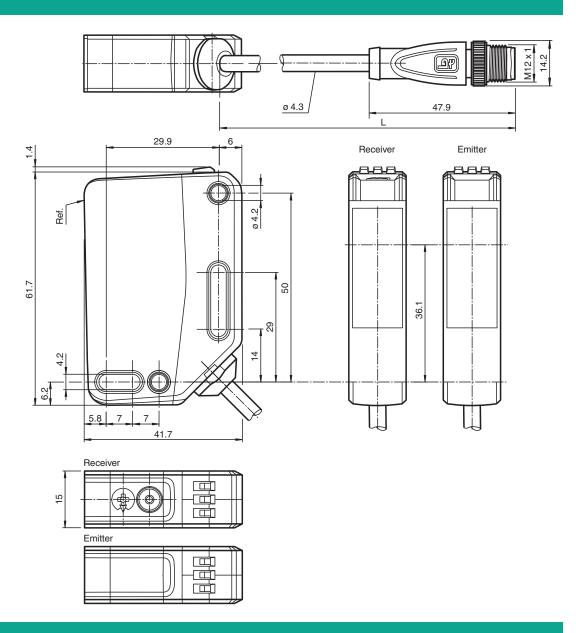
### **Function**

The optical sensors in the series are the first devices to offer an end-to-end solution in a medium-sized standard design - from the thru-beam sensor through to the measuring distance sensor. As a result of this design, the sensors are able to perform practically all standard automation tasks.

The entire series enables sensors to communicate via IO-Link. The DuraBeam laser sensors are durable and can be used in the same way as a standard sensor. Multi Pixel Technology (MPT) ensures that the standard sensors are flexible and can be adapted to the application environment.



## **Dimensions**



## **Technical Data**

System components			
Emitter	OBE25M-R201-S-IO-0,3M-V1		
Receiver	OBE25M-R201-2EP-IO-0,3M-V1		
General specifications			
Effective detection range	0 25 m		
Threshold detection range	33 m		
Light source	LED		
Light type	modulated visible red light		
LED risk group labelling	exempt group		
Alignment aid	LED red (in receiver lens) illuminated constantly: beam is interrupted, flashes: reaching switching point, off: sufficient stability control		
Diameter of the light spot	approx. 850 mm at a distance of 25 m		
Opening angle	approx. 2 °		
Ambient light limit	EN 60947-5-2 : 40000 Lux		
Functional safety related parameters			
MTTF <sub>d</sub>	462 a		

Refer to "General Notes Relating to Pepperl+Fuchs Product Information"

Technical Data

#### Mission Time (T<sub>M</sub>) 20 a 60 % Diagnostic Coverage (DC) Indicators/operating means Operation indicator LED green: constantly on - power on flashing (4Hz) - short circuit flashing with short break (1 Hz) - IO-Link mode Function indicator Yellow LED: Permanently lit - light path clear Permanently off - object detected Flashing (4 Hz) - insufficient operating reserve Control elements Receiver: light/dark switch Receiver: sensitivity adjustment Control elements Electrical specifications Operating voltage UΒ 10 ... 30 V DC Ripple max. 10 % No-load supply current Emitter: < 15 mA $I_0$ Receiver: ≤ 15 mA at 24 V Operating voltage Protection class Ш Interface Interface type IO-Link (via C/Q = pin 4) **IO-Link revision** 1.1 Device profile Identification and diagnosis Smart Sensor: Receiver: type 2.4 Emitter: Emitter: 0x111411 (1119249) Receiver: 0x111311 (1118993) Device ID Transfer rate COM2 (38.4 kBit/s) Min. cycle time 2.3 ms Process data width Emitter: Process data input: 0 bit Process data output: 1 bit Receiver: Process data input: 2 bit Process data output: 2 bit SIO mode support yes Compatible master port type А Input Test input emitter deactivation at +U<sub>B</sub> Output The switching type of the sensor is adjustable. The default setting is: C/Q - Pin4: NPN normally open / dark-on, PNP normally closed / light-on, IO-Link /Q - Pin2: NPN normally closed / light-on, PNP normally open / dark-on Switching type Signal output 2 push-pull (4 in 1) outputs, short-circuit protected, reverse polarity protected, overvoltage protected Switching voltage max. 30 V DC Switching current max. 100 mA , resistive load Usage category DC-12 and DC-13 Voltage drop $U_{d}$ ≤ 1.5 V DC f Switching frequency 1000 Hz 0.5 ms Response time Conformity IEC 61131-9 Communication interface Product standard EN 60947-5-2 Approvals and certificates UL approval E87056, cULus Listed, class 2 power supply, type rating 1 CCC approval CCC approval / marking not required for products rated ≤36 V Ambient conditions -40 ... 60 °C (-40 ... 140 °F) , fixed cable -20 ... 60 °C (-4 ... 140 °F) , movable cable not appropriate for conveyor chains Ambient temperature

Refer to "General Notes Relating to Pepperl+Fuchs Product Information"

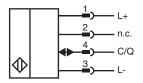
Germany: +49 621 776 1111 fa-info@de.pepperl-fuchs.com

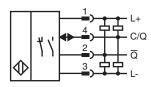
3

## **Technical Data**

Storage temperature	-40 70 °C (-40 158 °F)		
Mechanical specifications			
Housing width	15 mm		
Housing height	61.7 mm		
Housing depth	41.7 mm		
Degree of protection	IP67 / IP69 / IP69K		
Connection	300 mm fixed cable with M12 x 1, 4-pin connector		
Material			
Housing	PC (Polycarbonate)		
Optical face	PMMA		
Mass	Emitter: approx. 55 g receiver: approx. 55 g		
Cable length	0.3 m		

## Connection





## **Connection Assignment**



Wire colors in accordance with EN 60947-5-2

1 2	BN WH	(brown) (white)
3	BU	(blue)
4	BK	(black)

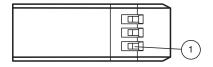
Release date: 2023-01-16 Date of issue: 2023-01-16 Filename: 301109\_eng.pdf

Refer to "General Notes Relating to Pepperl+Fuchs Product Information"

4

## Assembly

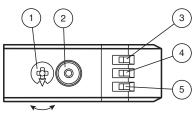
#### Emitter



Operating indicator

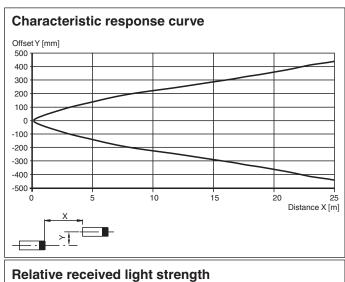
1

#### Receiver



1	Sensitivity adjustment	
2 Light-on / dark-on changeover switch		
3	Operating indicator / dark on	
4	Signal indicator Y	
5	Operating indicator / light on	GN

## **Characteristic Curve**



#### Excess gain 10000 1000 100 10 10 15 20 25 ċ 5 30 35 Distance X [m]

## Commissioning

To unlock the adjustment functions turn the sensing range / sensitivity adjuster for more than 180 degrees.

#### Sensing Range / Sensitivity

Turn sensing range / sensitivity adjuster clockwise to increase sensing range / sensitivity. Turn sensing range / sensitivity adjuster counter clockwise to decrease sensing range / sensitivity.

If the end of the adjustment range is reached, the signal indicator starts flashing with 8 Hz.

#### Light-on / Dark-on Configuration

Press the light-on / dark-on changeover switch for more than 1 second (less than 4 seconds). The light-on / dark-on mode changes and the operating indicators are activated accordingly.

USA: +1 330 486 0001 fa-info@us.pepperl-fuchs.com

Germany: +49 621 776 1111 fa-info@de.pepperl-fuchs.com

Singapore: +65 6779 9091 fa-info@sg.pepperl-fuchs.com

## Commissioning

If you press the light-on / dark-on changeover switch for more than 4 seconds, the light-on / dark-on mode changes back to the original setting. On release of the light-on / dark-on changeover switch the current state is activated.

Restore Factory Settings Press the light-on / dark-on changeover switch for more than 10 seconds (less than 30 seconds) until all LEDs turn off. On release of the light-on / dark-on changeover switch the signal indicator turns on. After 5 seconds the sensor resumes operation with factory default settings. After 5 minutes of inactivity the sensing range / sensitivity adjustment is locked. In order to reactivate the sensing range / sensitivity adjustment, turn the sensing range / sensitivity adjuster for more than 180 degrees.

Accessories				
	OMH-RL31-02	Mounting bracket narrow		
	OMH-RL31-03	Mounting bracket narrow		
<b>F.</b> 8.	OMH-RL31-04	Mounting aid for round steel ø 12 mm or sheet 1.5 mm 3 mm		
	OMH-RL31-07	Mounting bracket including adjustment		
	OMH-RL31-08	Mounting aid for round steel ø 12 mm or sheet 1.5 mm 3 mm		
17	OMH-R20x-Quick-Mount	Quick mounting accessory		
The state	ICE2-8IOL-G65L-V1D	EtherNet/IP IO-Link master with 8 inputs/outputs		
Ite	ICE3-8IOL-G65L-V1D	PROFINET IO IO-Link master with 8 inputs/outputs		
	ICE2-8IOL-K45S-RJ45	EtherNet/IP IO-Link master with 8 inputs/outputs, DIN rail, screw terminal		
	ICE3-8IOL-K45P-RJ45	PROFINET IO IO-Link master with 8 inputs/outputs, DIN rail, push-in terminals		
8	ICE3-8IOL-K45S-RJ45	PROFINET IO IO-Link master with 8 inputs/outputs, DIN rail, screw terminal		
ST.	IO-Link-Master02-USB	IO-Link master, supply via USB port or separate power supply, LED indicators, M12 plug for sensor connection		
	ICE1-8IOL-G30L-V1D	Ethernet IO-Link module with 8 inputs/outputs		
	ICE1-8IOL-G60L-V1D	Ethernet IO-Link module with 8 inputs/outputs		
• /	ICE2-8IOL-K45P-RJ45	EtherNet/IP IO-Link master with 8 inputs/outputs, DIN rail, push-in connectors		
ø /	V1-G-2M-PUR	Female cordset single-ended M12 straight A-coded, 4-pin, PUR cable grey		
« /	V1-W-2M-PUR	Female cordset single-ended M12 angled A-coded, 4-pin, PUR cable grey		

Refer to "General Notes Relating to Pepperl+Fuchs Product Information"

