



Background suppression sensor RL28-8-H-700-RT/47/105



- Ultra bright LEDs for power on and switching state
- Good alignability due to red transmission LED
- Not sensitive to ambient light, even with switched energy saving lamps
- Waterproof, degree of protection IP67
- Protection class II

Background suppression sensor

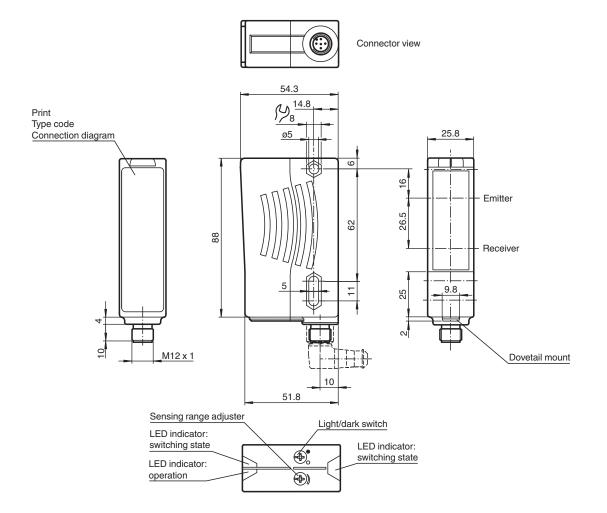








Dimensions



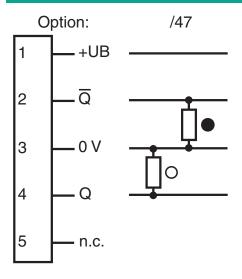


Technical Data

General specifications 20 ... 700 mm **Detection range** Detection range min. 20 ... 200 mm Detection range max. 20 ... 700 mm Background suppression max. + 10 % of the upper limit of the detection range Light source Light type modulated visible red light, 660 nm Black-white difference (6 %/90 %) < 20 % Diameter of the light spot approx. 15 mm at a distance of 700 mm Emitter 1.2°, Receiver 2° Opening angle 50000 Lux Ambient light limit Functional safety related parameters MTTF_d 720 a Mission Time (T_M) 20 a Diagnostic Coverage (DC) 0% Indicators/operating means Operation indicator LED green Function indicator 2 LEDs yellow ON: object inside the scanning range OFF: object outside the scanning range Control elements Sensing range adjuster, Light-on/dark-on changeover switch **Electrical specifications** Operating voltage U_{B} 10 ... 30 V DC 10 % Ripple No-load supply current < 40 mA I_0 Output Switching type light/dark on switchable Signal output 2 PNP, complementary, short-circuit protected, reverse polarity protected , open collectors Switching voltage max. 30 V DC Switching current max. 200 mA 250 Hz Switching frequency f Response time 2 ms Conformity Product standard EN 60947-5-2 Approvals and certificates Protection class II, rated voltage ≤ 250 V AC with pollution degree 1-2 according to IEC 60664-1 **UL** approval E87056, cULus Listed, class 2 power supply, type rating 1 **Ambient conditions** -40 ... 60 °C (-40 ... 140 °F) Ambient temperature -40 ... 60 °C (-40 ... 140 °F) Storage temperature Mechanical specifications Housing width 25.8 mm Housing height 88 mm 54.3 mm Housing depth Degree of protection **IP67** Connection 5-pin, M12 x 1 connector Material Housing Plastic ABS Optical face plastic Connector plastic Mass 70 g

2

Connection Assignment



- O = Light on
- = Dark on

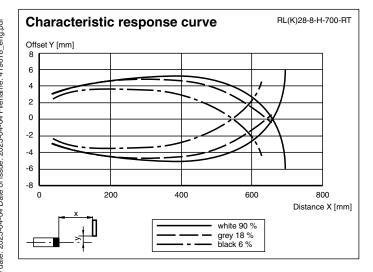
Connection Assignment



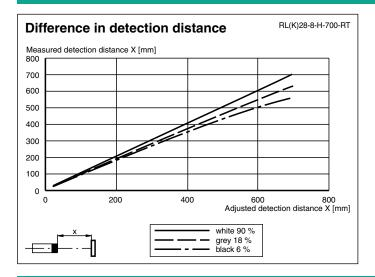
Wire colors in accordance with EN 60947-5-2

1 BN (brown)
2 WH (white)
3 BU (blue)
4 BK (black)
5 GY (gray)

Characteristic Curve



Characteristic Curve



Application



	AC		~ P I	
7 A 1	J-1-	4-4	71	-1-

6.	OMH-05	Mounting aid for round steel ø 12 mm or sheet 1.5 mm 3 mm
	OMH-21	Mounting bracket: mounting aid for sensors in the RL* series
	OMH-22	Mounting aid for RL* series
	OMH-RLK29-HW	Mounting bracket for rear wall mounting
	OMH-RL28-C	Weld slag cover model

Additional Information

Mounting instructions:

There are two bore holes for mounting the sensor with M5 bolts. The base surface must be flat to avoid distorting the housing during mounting. It is advisable to secure the bolts with spring washers so that the sensor does not become misaligned. Outdoor installation:

The sensor must be protected against rain and splash-water, possibly must a cover be installed.

Adjustment:

Adjust the sensor on the background. After the connecting to the power supply the green LED illuminates. In case the yellow LEDs illuminate too, the detection range needs to be reduced with the detection range adjuster, until the yellow LEDs is switched off. If the object is moved into the detection range the yellow LEDs illuminates.

Driving inductive loads:

If the sensor are used to drive inductive loads, the following safety procedures must be carried out:

For operating voltage of 10 V DC ... 30 V DC: fit a protection diode, max. 200 mA