



Photoelectric slot sensor GL30-RT/32/40a/98a



- Optimized for the detection of small parts
- High switching frequency
- Multiple device installation possible, no mutual interference (no cross-talk)
- Sensitivity adjuster and light-on/dark-on changeover switch as standard features of this series
- Visible red light
- Degree of protection IP67
- cULus approval
- Diecast zinc housing, powder coated

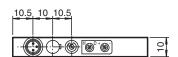
Photoelectric slot sensor, zinc pressure diecast housing, 30 mm slot width, red light, light/dark on, sensitivity adjuster, DC version, PNP output, 3 pin M8 plug

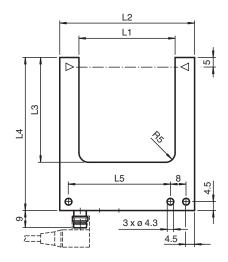


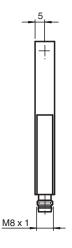
Function

Photoelectric slot sensors offer vast installation benefits thanks to their housing design. When it comes to operation, these new generation devices boast features such as high resolution, high repeatability, automatic signal threshold adjustment, ambient light resistance, and detection of and/or light transmission through transparent objects. Cross-talk protection enables parallel installation of devices despite extremely high switching frequency. These characteristics guarantee reliable detection of small parts, from 0.3 mm, across the entire detection range, even in very fast moving applications.

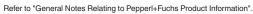
Dimensions







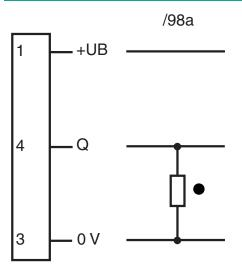
	L1	L2	L3	L4	L5
GL30	30	50	35	60	33
GL50	50	70	55	80	53
GL80	80	100	55	80	83



Technical Data

General specifications		LED	
Light source		LED	
Light type		modulated visible red light	
Tests		EN 60947-5-2	
Target size		0.3 mm	
Slot width		30 mm	
Slot depth		35 mm	
Ambient light limit		100000 Lux	
Functional safety related parameters			
MTTF _d		1290 a	
Mission Time (T _M)		20 a	
Diagnostic Coverage (DC)		0 %	
Indicators/operating means			
Function indicator		LED red in connector	
Control elements		Sensitivity adjuster, light/dark switch	
Electrical specifications			
Operating voltage	U _B	10 30 V DC, class 2	
Ripple		10 %	
No-load supply current	Io	≤ 15 mA	
Output			
Switching type		light/dark on	
Signal output		1 PNP, short-circuit protected, open collector	
Switching voltage		max. 30 V DC	
Switching current		max. 100 mA	
Repeat accuracy		0.05 mm	
Switching frequency	f	3 kHz	
Response time		≤ 160 µs	
Conformity			
Product standard		EN 60947-5-2	
Approvals and certificates			
CE conformity		CE	
UL approval		cULus	
CCC approval		CCC approval / marking not required for products rated ≤36 V	
Ambient conditions			
Ambient temperature		-20 60 °C (-4 140 °F)	
Storage temperature		-20 75 °C (-4 167 °F)	
Mechanical specifications		,	
Degree of protection		IP67	
Connection		M8 connector, 3-pin	
Material			
Housing		powder coated diecast zinc	
Optical face		glass	
Mass		60 g	

Connection Assignment



- O = Light on
- = Dark on

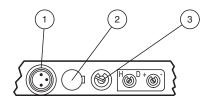
Connection Assignment



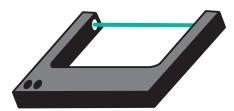
Wire colors in accordance with EN 60947-5-2

BN (brown) 3 BU (blue) BK (black)

Assembly



- Functional display red
- Light-/dark switch
- Sensitivity adjuster



Function Principle

Photoelectric slot sensors are photoelectric sensors that operate according to the thru-beam sensor principle. The transmitter sends signals directly to the receiver. If an object breaks the light beam, the switching element function is triggered. The special U-shaped design means the transmitter and receiver can be accommodated in one housing, which ensures high resistance to vibrations. In contrast to standard thru-beam sensors, photoelectric slot sensors have the added advantage of not requiring complex electrical installation, as only one device needs to be connected. Also, adjustment of the optical axes is not necessary.

Accessories



V3-WM-2M-PUR

Female cordset single-ended M8 angled A-coded, 3-pin, PUR cable grey

Application

- Small part detection, from object size 0.3 mm
- Can also be used for systems with strong vibrations
- Detection of small needles in transparent hollow needles
- · Counting of small parts on conveyors
- Feed and correct separation verification
- Web edge control
- Elevator car position in elevators