









Model Number

ML6-8-H-150-IR/59/65a/95/136

Background suppression sensor with 4-pin, M8 x 1 connector

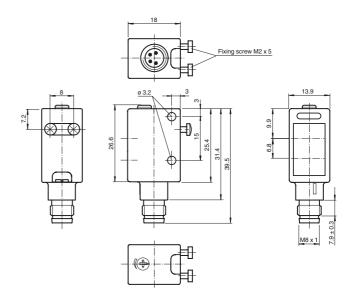
Features

- Precise background suppression
- Adjustable background suppression
- Small, sharp light spot
- · Very small black-white difference
- Highly visible LEDs for Power-On, switching status, short-circuit, and undervoltage
- Metal-reinforced fastening holes
- Push-pull output

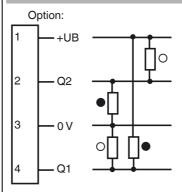
Product information

The ML6 series is characterized by a robust, powerful and standard design in a miniature housing. The housing offers IP67/IP69K degree of protection, a food-grade lens, highly visible LEDs and robust all-metal bushings for mounting. Adjustable and tamper-proof sensors with a double push-pull output are available. The sensors have a high ambient light limit. Reflections from the background are suppressed. The unusually small, sharp light spot and the quick response time offer maximum switching precision on object edges. Clearly visible red light sources facilitates alignment. A high-performance fixed focus background suppressor is a useful feature. The sensors are suitable for precise object detection and open up a wide range of application fields.

Dimensions



Electrical connection



- O = Light on
- = Dark on

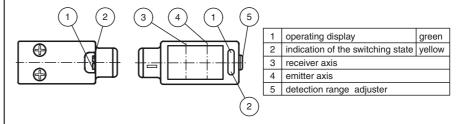
Pinout

Wire colors in accordance with EN 60947-5-2

² 1 3

1 BN (brown)
2 WH (white)
3 BU (blue)
4 BK (black)

Indicators/operating means



Technical data		
General specifications		
Detection range		15 150 mm
Detection range min.		10 30 mm
Detection range max.		18 150 mm
Adjustment range		30 150 mm
Reference target		standard white, 100 mm x 100 mm
Light source		IRED
Light type		modulated infrared light, 880 nm
Black/White difference (6 %/90 %)	< 15 %
Diameter of the light spot		approx. 6 mm at detection range 150 mm
Ambient light limit		
Continuous light		40000 Lux
Modulated light		5000 Lux
Functional safety related parame	eters	
MTTF _d		1940 a
Mission Time (T _M)		20 a
Diagnostic Coverage (DC)		0 %
Indicators/operating means		
Operation indicator		LED green, statically lit Power on , Undervoltage indicator: Green LED, pulsing (approx. 0.8 Hz) , short-circuit : LED green flashing (approx. 4 Hz)
Function indicator		LED yellow: lights when object is detected
Control elements		Sensing range adjuster
Electrical specifications		
Operating voltage	U _B	10 30 V DC , class 2
Ripple		max. 10 %
No-load supply current	I ₀	< 25 mA
Output		
Switching type		light/dark on, programmable
Signal output		2 push-pull (4 in 1) outputs, complementary, short-circuit proof, reverse polarity protected
Switching voltage		max. 30 V DC
Switching current		max. 100 mA ≤ 2.5 V DC
Voltage drop Switching frequency	U _d	1000 Hz
Response time	•	500 μs
Conformity		σουμο
Product standard		EN 60947-5-2
Ambient conditions		214 000 17 0 2
Ambient temperature		-20 60 °C (-4 140 °F)
Storage temperature		-40 75 °C (-40 167 °F)
Mechanical specifications		
Housing width		13.9 mm
Housing height		31.4 mm
Housing depth		18 mm
Degree of protection		IP67 / IP69K
Connection		M8 x 1 connector, 4-pin
Material		
Housing		ABS
Optical face		PMMA
Mass		approx. 10 g
Compliance with standards and directives		
Standard conformity		
Shock and impact resistance		IEC / EN 60068. half-sine, 40 g in each X, Y and Z directions
Vibration resistance		IEC / EN 60068-2-6. Sinus. 10 -150 Hz, 5 g in each X, Y and Z directions
Approvals and certificates		
UL approval		cULus Listed
000		

Accessories

OMH-4.1

Mounting Clamp

OMH-ML6

Mounting bracket

OMH-ML6-U

Mounting bracket

OMH-ML6-Z

Mounting bracket

V31-GM-5M-PUR

Female cordset single-ended, M8, 4-pin, PUR cable

V31-WM-5M-PUR

Female cordset single-ended, M8, 4-pin, PUR cable

Other suitable accessories can be found at www.pepperl-fuchs.com

fa-info@sg.pepperl-fuchs.com

fa-info@us.pepperl-fuchs.com

CCC approval / marking not required for products rated ≤36 V

CCC approval

www.pepperl-fuchs.com

Curves/Diagrams

