



Model Number

ML17-6/136/143

Retroreflective sensor

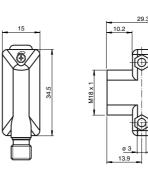
with 4-pin, M8 x 1 connector

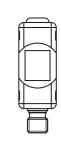
Features

- Compact series in universal housing for standard applications
- Miniature design
- Front mounting with M18-threads or side mounting holes
- 360° high visibility LEDs
- Time-saving mounting with quick clamp system
- Long-range nonpolarized model
- 4-in-1 output (push-pull)

Product information

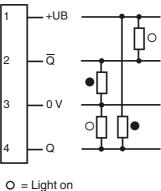
The ML17 sensor family offers diverse connection and installation options, which means that it can adapt to the most varied automation tasks. In addition to the usual fitting method using M4 screws, these sensors can also be installed by means of M18 threaded insert. All devices are equipped with a green Power On display and a yellow function display. These displays are arranged in such a way that they are clearly visible from different directions. Dimensions







Electrical connection

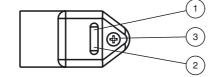




Pinout



Indicators/operating means



1	Signal display	yellow	
2	Operating display	green	
3	Sensitivity adjustment		

Subject to modifications without notice Pepperl+Fuchs Group US www.pepperl-fuchs.com fa-info

USA: +1 330 486 0001 fa-info@us.pepperl-fuchs.com

Germany: +49 621 776-4411 fa-info@pepperl-fuchs.com Copyright Pepperl+Fuchs Singapore: +65 6779 9091 fa-info@sg.pepperl-fuchs.com





Helease date: 2013-01-03 21:26 6 | 0 0 | 0

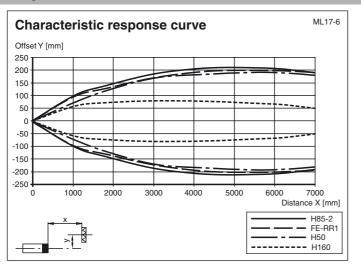
Technical data

General specifications		
Effective detection range		0 6.5 m
Reflector distance		50 6500 mm
Reference target		FE-RR1 reflector
Light source		LED
Light type		modulated visible red light , 626 nm
Ambient light limit		≤ 10000 Lux
ndicators/operating means		
Operating display		LED green
Function display		LED yellow, lights up with receiver lit
Controls		sensitivity adjustment
Electrical specifications		
Operating voltage	UB	10 30 V DC , class 2
Ripple		max. 10 %
No-load supply current	I ₀	< 25 mA
Operating current		100 mA max per output
Time delay before availability	t _v	≤ 200 ms
Output		
Switching type		light/dark on
Signal output		2 push-pull (4 in 1)outputs, short-circuit protected, reverse pola rity protected, overvoltage protected
Switching voltage		max. 30 V DC
Switching current		max. 100 mA
Voltage drop	Ud	≤ 2 V DC
Switching frequency	f	500 Hz
Response time		≤ 1 ms
Ambient conditions		
Ambient temperature		-20 55 °C (-4 131 °F)
Storage temperature		-20 75 °C (-4 167 °F)
Mechanical specifications		
Protection degree		IP67
Connection		M8 x 1 connector, 4-pin
Material		
Housing		ABS
Optical face		Acrylic
Mass		approx. 8.5 g
Compliance with standards and	d directi	-
Standard conformity		
Product standard		EN 60947-5-2:2007 IEC 60947-5-2:2007

UL approval CCC approval

cULus Products with a maximum operating voltage of \leq 36 V do not bear a CCC marking because they do not require approval.

Curves/Diagrams



Ac	ces	sso	ries

OMH-ML17-EZ Mounting bracket

OMH-ML17 Mounting bracket

OMH-ML17-1 Mounting bracket

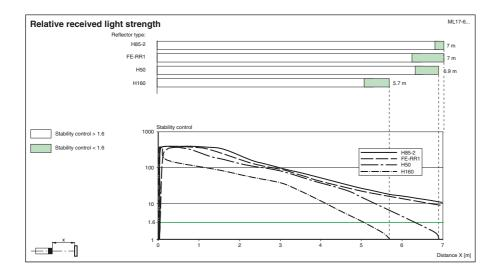
V31-WM-2M-PUR 4-pin, M8 socket, PUR cable

V31-GM-2M-PUR 4-pin, M8 socket, PUR cable

Other suitable accessories can be found at www.pepperl-fuchs.com



2



Subject to modifications without notice

Pepperl+Fuchs Group www.pepperl-fuchs.com

USA: +1 330 486 0001 fa-info@us.pepperl-fuchs.com

Germany: +49 621 776-4411 fa-info@pepperl-fuchs.com

Copyright Pepperl+Fuchs Singapore: +65 6779 9091 fa-info@sg.pepperl-fuchs.com

