

KVM Workstation

VisuNet Edge KM8622

- Extended temperature range for indoor/outdoor use
- Fiber or Cat5 KVM communication for keyboard and touchscreen
- Modular design for field maintainability
- Solution for Class I, Div. 1 areas
- Utilizes 6000 Series Type X purge
- Variety of keyboard and mounting options
- Watershed housing allows for proper drainage
- Widescreen 16:10 aspect ratio

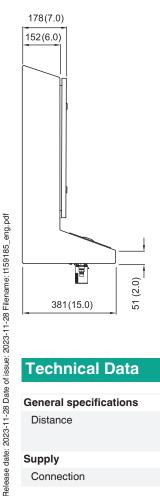


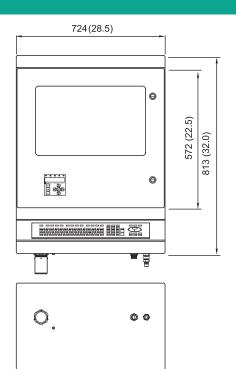


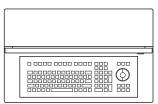
Function

The VisuNet Edge is a universal design that is well suited for many applications. Unit features a hazardous area KVM for keyboard and touchscreen inputs. The intrinsically safe touchscreen properly protects the touchscreen interface. Specifically designed for manufacturing environments where dust, bacteria, water, and other undesirable materials might accumulate, the sloped enclosure provides washdown solutions with proper drainage to prevent standing water. The formed lip enclosure opening prevents the flow of liquid or other contaminants from entering the enclosure.

Dimensions







Technical Data

General specifications

Transmitter "K3": 300 m (1000 ft) Transmitter "K4": 120 m (400 ft) Distance

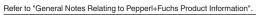
Transmitter "K5": 200 m (650 ft), 62.5 μ multimode; 400 m (1300 ft), 50.0 μ multimode

Supply

Monitor: power, CAT5, fiber (LC) Connection

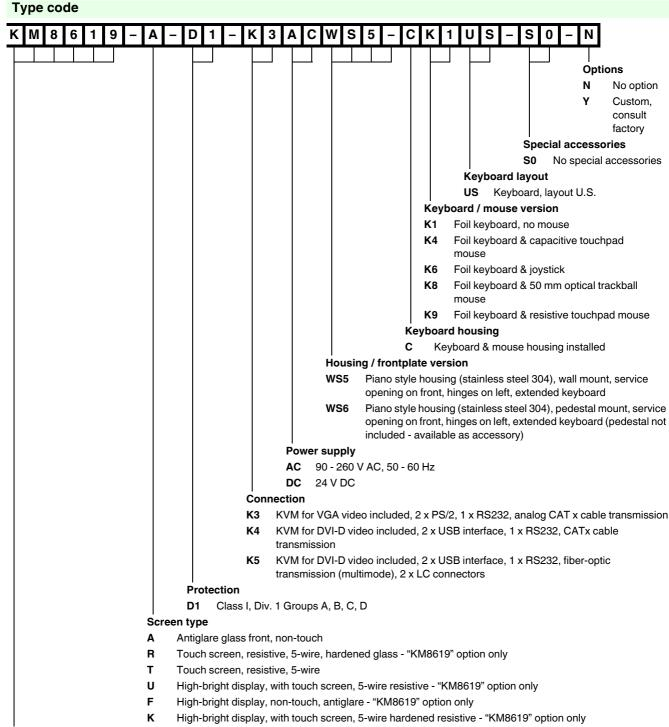
Refer to "General Notes Relating to Pepperl+Fuchs Product Information"

Technical Data Main unit: 70 W max, 100 ... 240 VAC, 50 ... 60 Hz; 20-30 VDC Power consumption Transmitter "K3": PS2 power Transmitter "K4": 5 VDC @ 10 W, max Transmitter "K5": 5 VDC @ 10 W, max Indicators/operating means Transmitter "K3": video check LED Transmitter "K4": video check LED; front panel - power Transmitter "K5": video check LED; front panel - power Indicators Display Screen diagonal 22 inch (559 mm) Response time 4 ms Resolution 1680 x 1050 Color depth 24 bit (16.7 M) color Contrast 1000:1 Brightness 250 cd/m2 (nit) Reading angle 160° in all directions Life span back lamp life: 50,000 hrs typical half life Input devices Transmitter "K3": VGA - HD15M/F; 2 x PS2 (keyboard &mouse); 1 x RS232 (touchscreen); 1 x RJ45 (CAT5e/6) Transmitter "K4": 29-pin DVI-D; 2 x USB Type A (keyboard, mouse/touchscreen); 1 x RS232 (touchscreen); 1 x RJ45 (CAT5e/6) Transmitter "K5": 29-pin DVI-D; 2 x USB Type A (keyboard, mouse/touchscreen); 1 x RS232 (touchscreen); fiber optic (multimode) LC connectors Touchscreen 5-wire resistive Serial data Baud rate 19.2 KBd max Flow control RTS, CTS, DTR, DSR **Directive conformity** Electromagnetic compatibility EN55022A, EN61000-6-2, EN61000-3-2, EN61000-3-3 (main unit) EN55022, EN55024, IEC61000-4-2, IEC61000-4-3, IEC61000-4-4, IEC61000-4-5, Directive 89/336/EEC EN61000-3-2, EN61000-3-3 (KVM transmitters) Low voltage Directive 73/23/EEC EN60950 (KVM transmitters) **Ambient conditions** -20 ... 50 °C (-4 ... 122 °F) Operating temperature -20 ... 60 °C (-4 ... 140 °F) Storage temperature Relative humidity 0 ... 90% (noncondensing) Mechanical specifications Degree of protection NEMA Type 4X 304 (UNS S30400) stainless steel Material Housing 304 (UNS S30400) stainless steel Surface #4, 180 grit Mass approx. 52.16 kg (115 lbs) Empty housing; Varies with configuration 813 x 724 x 381 mm (32.0 x 28.5 x 15.0 inch) (sloping top) Dimensions Volume: approx. 3.2 cu ft Mounting Wall or pedestal mount International approvals **UL** approval cULus Class I, Division 1, Groups A, B, C, D Approved for



Technical Features

Purge Data	
General specifications	
Series	6000
Indicators/settings	
LED indicator	Safe pressure: Blue - safe pressure is achieved Enclosure power: Green - power on; Red - power off Rapid exchange: Blue - purging is running System bypass: Yellow - bypass is activated Alarm fault: Red (blinking) - any alarm input detected; Red (solid) - 6000 series system fault
Pneumatic parameters	
Protective gas supply	Instrument grade air or inert gas
Pressure requirement	20 120 psig (1.4 8.3 bar) (138 827 kPa) regulated
Safe pressure	Gas: 0.25" wc (6.4 mm wc) (0.625 mbar) (62 Pa)
Purge flow and enclosure pressure rate	5 SCFM @ 1.3" wc, (141 l/min @ 33 mm wc) (3.3 mbar) (324 Pa) 12 SCFM @ 2.5" wc, (340 l/min @ 64 mm wc) (6.3 mbar) (623 Pa)
Flow rate for leakage compensation	0.01 SCFM (0.30 l/min) @ 0.25" 0.2 SCFM (5.6 l/mm) @ 0.75" and up (depends on enclosure seal)
Purge time (4 volume exchange)	min = 2.00 min max = 2.60 min
Mechanical specifications	
Connection type	Pneumatic : Inlet fitting to manifold: 3/8" NPT (female) Outlet fitting from manifold: 3/8" bulkhead fitting (provided)
Note	For complete specifications of the purge system see the data sheet for the 6000 Control System Type X & Ex px purge and pressurization system



Monitor

KM8619 KVM monitor, 19 in (483 mm), SXGA (1280 x 1024 pixels), internal KVM **KM8622** KVM monitor, 22 in (559 mm), WSXGA (1680 x 1050 pixels), internal KVM