

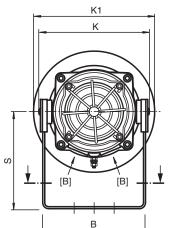
## Alarm Sounder 110 dB with Beacon Xenon 250 cd Ex d IIB

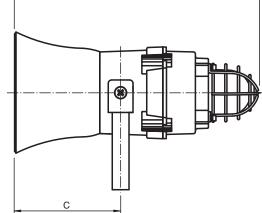
# PF-BExCS11005-DPF\*

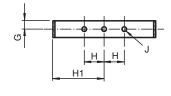
- UV stable PC field replaceable lens colour filter
- 'Stage Programmable' version available with 32 sounds and 3 remotely selectable stages
- Automatic synchronisation with systems operation
- Beacons can be set to 'flip-flop' alternating mode with other units on multi-beacon systems
- Degree of protection IP66 / IP67
- Marine grade and corrosion proof LM6 aluminium enclosure
- Ratchet adjustable stainless steel 'U' bracket
- Xenon tube mechanically secured against shock and vibrations



### Dimensions







Release date: 2020-06-02 Date of issue: 2020-06-02 Filename: t191125\_eng.pdf



Dimension values see data table. Image and drawing are generic for this device type and may deviate from the specific variant.

Legend		
А	Height	
В	Width	
С	Depth	
G	Mounting holes distance	
Н	Mounting holes distance	
H1	Mounting holes distance from edge of bracket	
J	Mounting holes diameter	
К	Maximum outer dimension with bracket	
K1	Maximum outer dimension with horn	
S	Depth of mounting bracket	
[A] [B]	Cable entry faces	

#### **Technical Data**

Electrical specifications	
Operating voltage	240 V AC , 115 V AC , 24 V DC , further on request
Terminal capacity	0.5 2.5 mm <sup>2</sup>
Line monitoring	blocking diode included EOL resistors (AC) or diodes (DC) available on request
Function	alarm sounder
Sound pressure level, maximum	117 dB @ 1 m , 108 dB @ 3 m
Sound pressure level, nominal	110 dB @ 1 m +/- 3 dB - sound 2 , 101 dB @ 3 m
Sound pressure level, control	72 110 dB , sound 2
Effective sound range	100 m @ 1 kHz
Number of sounds	32 , UKOOA / PFEER compliant
Number of stages	3
Stage switching	negative or positive
Function 2	flashing beacon
Lens color	red , yellow , blue , green , further on request
Energy	5 J
Flash rate	1 Hz
Luminous intensity, peak, calculated	500000 cd calculated from energy
Luminous intensity, peak, measured	39463 cd measured according to I.E.S.
Effective luminous intensity, calculated	250 cd calculated from energy
Effective luminous intensity, measured	120 cd measured according to I.E.S.
Illuminant, type	xenon tube
Illuminant, life	Luminous intensity reduced to 70% after 5 million flashes
Mechanical specifications	
Degree of protection	IP66/IP67
Cable entry face B	
M20 quantity	2
M20 type	metric ISO pitch 1.5 mm
M20 info	Stopping Plug 1x brass nickel-plated
Material	
Enclosure	Aluminum LM6
Horn	fiber reinforced ABS, UL94-V0 and 5VA
Finish	chromated, powder coated RAL 3000 (red)
Mounting bracket	stainless steel 1.4301 / AISI 304
Mass	DC: 4.8 kg , AC: 5 kg
Dimensions	
External dimension (A)	365 mm

 Refer to "General Notes Relating to Pepperl+Fuchs Product Information".

 Pepperl+Fuchs Group
 USA: +1 330 486 0002
 Gr

 www.pepperl-fuchs.com
 pa-info@us.pepperl-fuchs.com
 pa-info@us.pepperl-fuchs.com

Release date: 2020-06-02 Date of issue: 2020-06-02 Filename: t191125\_eng.pdf

#### PF-BExCS11005-DPF\*

Technical Data			
External dimension (B)	153.6 mm		
External dimension (C)	162 mm		
Mounting holes distance (G)	12.5 mm		
Mounting holes distance (H)	30 mm		
Mounting holes distance (H1)	76.8 mm		
Mounting holes diameter (J)	7 mm		
Depth mounting frame (S)	145 mm		
Maximum external dimension (K)	165 mm		
Maximum external dimension (K1)	181 mm		
Grounding	external grounding bolt M5		
Ambient conditions			
Ambient temperature	-50 70 °C (-58 158 °F)		
Data for application in connection with hazar	dous areas		
EU-type examination certificate	KEMA 01 ATEX 2223 X		
Marking	<ul> <li>II 2 GD</li> <li>Ex d IIB T* Gb</li> <li>Ex tb IIIC T** °C Db</li> <li>T5 @ Ta +40 °C , T4 @ Ta +70 °C</li> <li>T110 °C @ Ta +55 °C , T125 °C @ Ta +70 °C</li> </ul>		
International approvals			
IECEx approval	IECEx KEM 10.0025X		
INMETRO approval	16-IEx-0034		
EAC approval	RU C-GB.AA71.B.00109		
Conformity			
Degree of protection	EN 60529		
General information			
Scope of delivery	device, 1 Stopping Plug, Instruction leaflet		
Supplementary information	EC-Type Examination Certificate, Statement of Conformity, Declaration of Conformity, Attestation of Conformity and instructions have to be observed where applicable. For information see www.pepperl-fuchs.com.		

Refer to "General Notes Relating to Pepperl+Fuchs Product Information"

Pepperl+Fuchs Group www.pepperl-fuchs.com